# Analyse Globalisée des Données d'Imagerie Radiologique

# ACI Masses de Données


# Leverage medical imaging algorithms through grid systems

# Organisation

**Medical applications evaluation** 



## New grid services

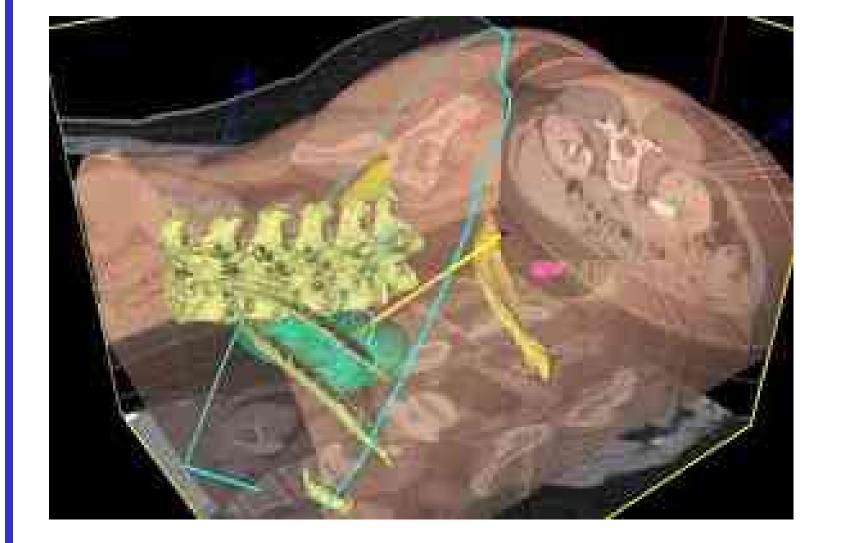


Creatis nteractive Cardiological volume images reconstuction Segmentation



EPIDAURE Registration in oncology

**Address some of the requirements** of complex medical image processing and data manipulation applications



## New medical image processing algorithms

Take advantage of grid infrastructure for compute and data intensive needs.

## Research Areas

Scaling critical components of distributed systems

#### **Workflow Management** EPIDAURE ÎĴÊ Wedical data Medical **Services for** data access Management Interactivity protocols **Middleware evaluation**

- •Inférence et Apprentissage PCRI Grid models & middleware •LIMSI – CNRS STIC Medical Image processing & software Tenon, St Anne – APHP & FMP **Clinical Research** •Al Gorille – LORIA Grid models & algorithms •CRAN – U. Nancy & CNRS STIC *Image processing – compression* •CREATIS – CNRS STIC, INSERM Medical Image processing •LPC – U. Clermont & CNRS IN2P3 EGEE & Medical grids •EPIDAURE - INRIA Sophia Image processing •RAINBOW-I3S CNRS STIC & U. Nice components •Centre Antoine Lacassagne **Clinical Research** 
  - Software engineering distributed EGEE

#### **Collaborations**



PTM3D Gold standard

Collaboration EGEE-LAL

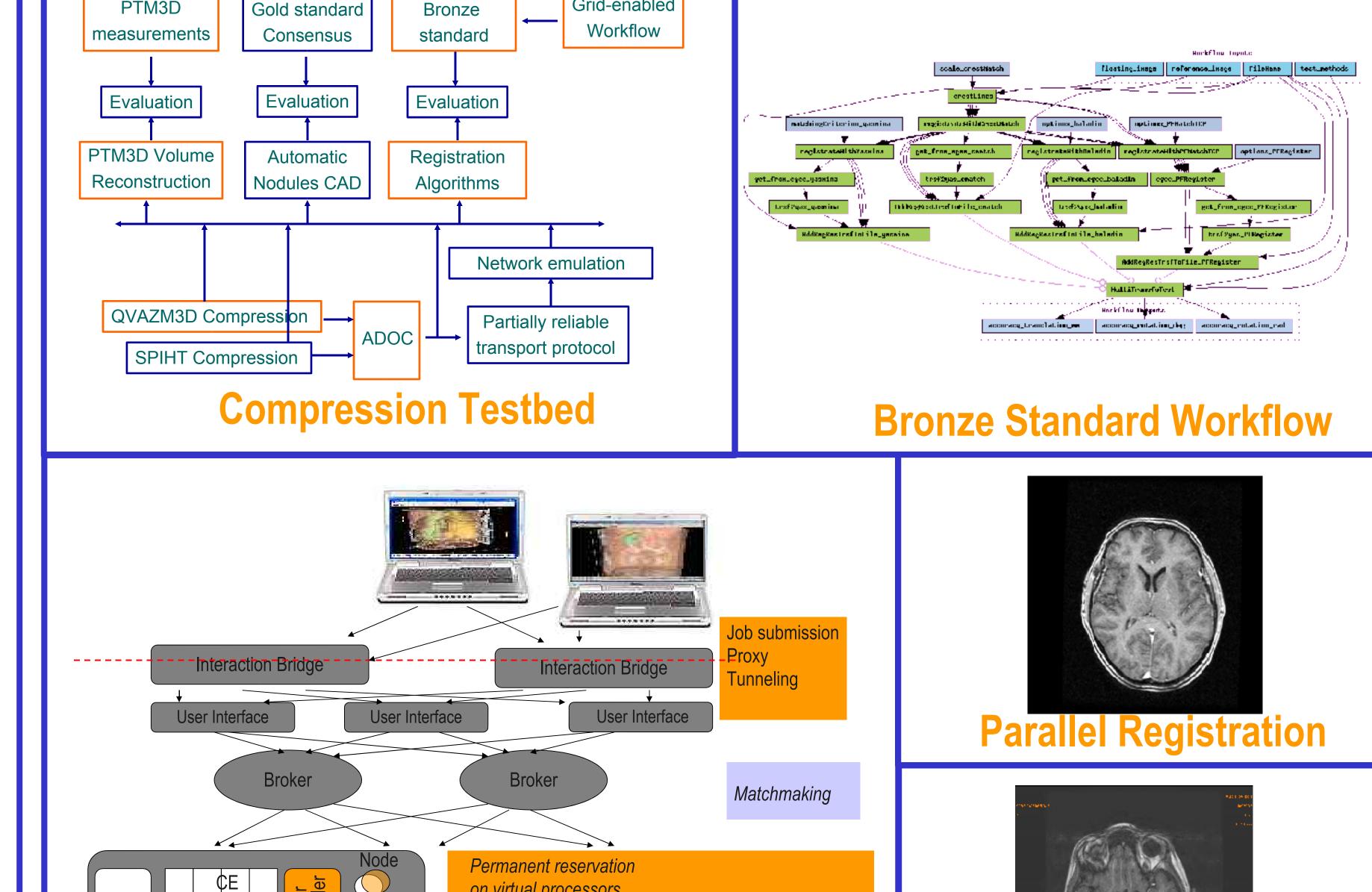
Grid-enabled

- Scheduling
  - Sharing resources across grid users with differentiated QoS Workflow management: application performance
- Data & Metadata management Interoperability between medical format standards and grid storage services
  - Security/privacy and medical requirements eg patient benefit

### Adaptive storage and transmission

- **Compression algorithms**
- Network and user-adaptive compression: Intelligent remote data access - Data of Interest
- Interaction between compression and image processing

## Medical imaging algorithms



- **Parallel processing: 3D + time segmentation, non-linear** registration
- **Bronze standard evaluation**





#### **Scheduling for Interactivity**

# Grid Use Cases

#### Algorithm research and deployment

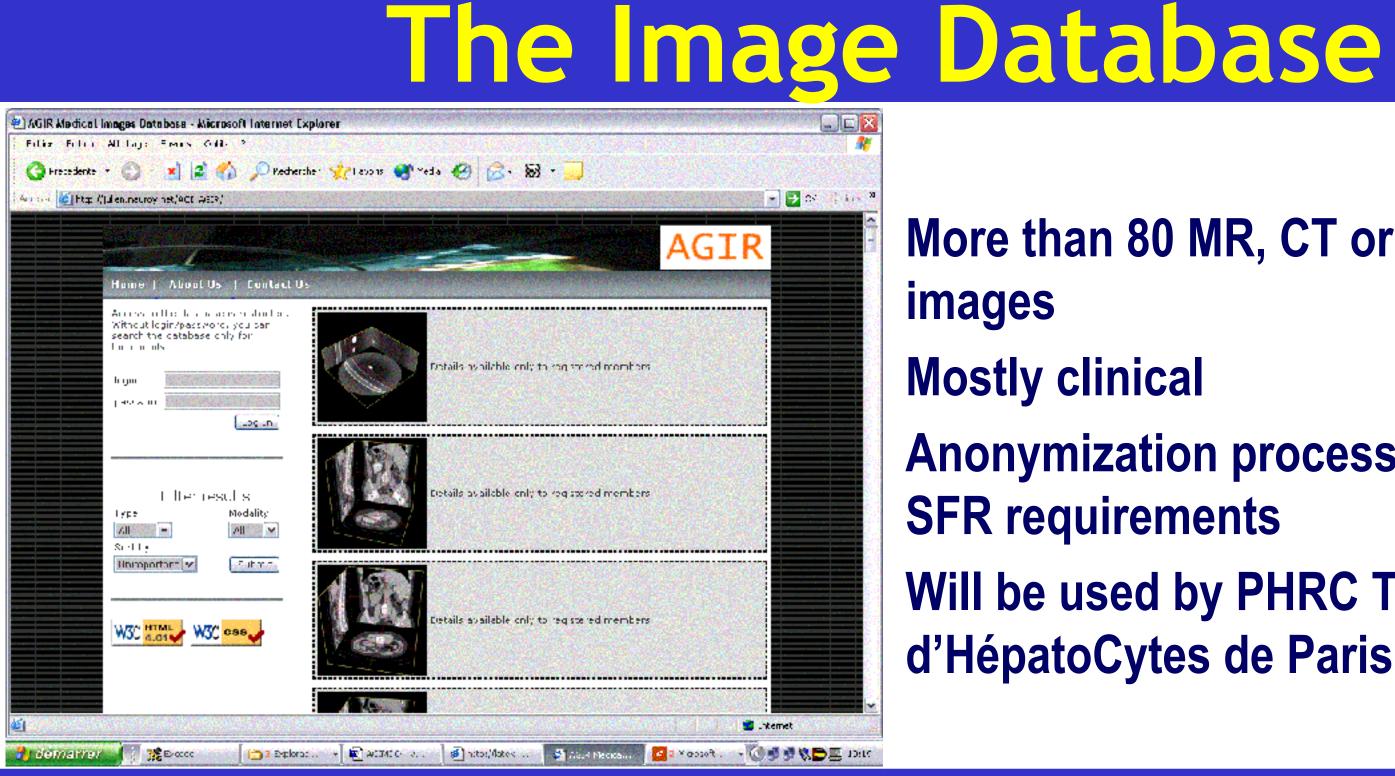
Availability of algorithms and datasets eases the development and validation of algorithms on shared datasets. Better accessibility for clinical use.

#### Image guided diagnosis and surgical planning

Combining the medical user expertise and the resource of the Grid in compute and data intensive tasks is a promising way to transfer experimental research to clinical practice.

#### Augmented reality

Pre-operative data, computed geometries, intra-operative images or the patient body itself can be combined to optimise a surgical intervention or therapy planning.



## More than 80 MR, CT or simulated images Mostly clinical

- **Anonymization process compliant to SFR requirements**
- Will be used by PHRC Transplantation d'HépatoCytes de Paris XI

## www.aci-agir.org